CREIGHTON UNIVERSITYSCHOOL OF DENTISTRY April 18-19, 2020 THE COMMISSION ON DENTAL COMPETENCY ASSESSMENTS DENTAL CANDIDATE SITE INFORMATION LETTER

Patients:

Creighton University School of Dentistry (CUSoD) does not provide patients for candidates. Patient brokering (selling of patients) will not be tolerated under any circumstances within the CUSoD or on the premises of the University. Violation of this rule will result in removal from the university campus. Please do not ask anyone at the school for patients or patient records.

Patient Screening:

CUSoD does not have patients available for candidates to screen. Candidates who solicit patients from the surrounding area may bring them to the Dental School for examinations and/or radiographs on Wednesday, April 15th from 9:00 AM to11:00 AM and Thursday, April 16th from 2:30 PM to 4:00 PM.

Radiographs

Radiographic services will be available on Wednesday, April 15th and Thursday April 16th. It is strongly recommended that candidates have radiographs taken before arriving at CUSoD. Radiographic services are limited to digital radiography. The images will be printed for use during the exam and a fee of fifteen dollars per patient will be assessed.

Dental Units and Handpieces/Hoses:

- Midmark units are in place throughout the clinic
- <u>Bien-Air</u> slow speed electric handpieces, connected to a 4-hole hose by a swivel coupler are standard equipment
- Bien-Air high speed electric handpieces, connected to a 6-hole hose by a swivel coupler are standard equipment

- Ultrasonic scalers all dental units have quick-connect water sources
- Candidates are welcome to bring their own swivel couplers and handpieces
- Bien-Air handpieces are available for rent

Supplies:

The following supplies are provided to the candidates at the dispensary located on the main clinic floor during the licensure examination (Rm 143) or in the clinical carts near the operatories.

Clinic Supplies Provided

2 x 2 gauze	Local anesthetic
25 & 27 gauge long needles	Masks
30 gauge short needles	Matrix bands – amalgam, clear, & sectional
Acid etchant	Microbrushes
Adhesive (Prime & Bond NT)	Mouthwash
Air water syringe tips	Patient napkins
Amalgam	Patient napkin clips
Articulating paper	Plastic wrap for operatories
Calcium hydroxide	Prophy angle
Composite resin – Filtek or Z250	Prophy paste
Consepsis	Resin-modified glass ionomer liner
Cotton rolls	Retraction cord
Cotton tip applicators	Saliva ejector tips
Dams – (Derma dam; non-latex)	Silver amalgam
Dappen dishes – disposable	Sterilization bags
Disinfecting wipes	Styrofoam trays
Drinking cups	Topical anesthetic
Finishing strips	Tongue blades
Floss	Tray covers
Gloves – nitrile	Vaseline
Headrest covers	Viscostat
Hemodent	Wedges
High volume evac suction tips	

Prosthodontics

The prosthodontic examination will be conducted in a simulation lab outfitted with Midmark manikins (head and torso), and Bien-Air high speed and slow speed electric handpieces. Candidates are welcome to bring their own swivel couplers and handpieces that will adapt to a 6-hole hose in the lab. The prosthodontic modules will be attached to the typodont base by a magnetic mount. The Acadental typodonts will be supplied by CUSoD and CDCA. If a candidate wishes to purchase an Acadental typodont to practice, the company can be reached at their website, https://acadental.com.

Endodontics

The endodontic examination will be conducted in a simulation lab outfitted with Midmark manikins (head and torso), and Bien-Air high speed and slow speed electric handpieces. Candidates are welcome to bring their own swivel couplers and handpieces that will adapt to a 6-hole hose in the lab. The endodontic modules will be attached to the typodont base by a magnetic mount. The Acadental typodonts will be supplied by CUSoD and CDCA. If a candidate wishes to purchase an Acadental typodont to practice, the company can be reached at their website, https://acadental.com.

Digital radiography will be available in the endodontic lab. The school will supply gutta percha (.04 and .02 ISO size and MF accessory cones) paper points, and AH plus sealer, irrigating solutions (water), and irrigating syringes (23 gauge side vented irrigating needle).

The candidates are expected to furnish their own rotary instrumentation and/or files.

Equipment Rental:

The following equipment will be available for rental.

- Bien-Air high speed handpieces
- Bien-Air slow speed handpieces
- Operative instrument cassette
- Dental dam cassette

All rental equipment is the property of CUSoD. To rent equipment, <u>complete the enclosed form two weeks prior to the exam (April 3, 2020)</u> and return to:

Dawn Conner Creighton University School of Dentistry 2109 Cuming Sreet Omaha. NE 68102

email: DawnConner@creighton.edu
ph # 402-280-5037

Payment will be accepted by certified check, credit or debit cards.

EQUIPMENT RENTAL LIST AND CONTENTS

Bien-Air high speed handpieces

Bien-Air slow speed handpieces

Operative Cassette

Slots from left to right

- Mirror
- 23 Explorer-Probe
- Spoon Excavator 38-39
- Hatchet 8-9
- Hoe 14-15
- Mesial Margin Trimmer 29
- Distal Margin Trimmer 28
- Small Condenser
- Large Condenser
- IPC
- ½ Hollenback
- Cleoid/discoid
- Walls Carver
- Composite Instrument
- Ball Burnisher
- Apple Seen Burnisher
- Cord Packing Instrument
- Curette/Scaler
- Cement Spatula
- Aspirating Syringe
- Cotton Pliers

Top Free Space

- Bard Parker Handle
- Calcium Hydroxide Applicator
- Matrix Band Retainer
- Articulating Ribbon Holder (Millers Forceps)
- Amalgam Carrier
- Small Amalgam Well

Attached to Lid

- Crown and Collar Scissors
- Curved Kelly Hemostat

Dental Dam Cassette

Large Free Space

- Dental Dam Forceps
- Dental Dam Frame
- Dental Dam Punch

Small Free Spaces

- W00
- W2
- W3
- W4
- W7
- W8W9
- W212
- W14A
- W14DT

Rental Agreement and Fee Schedule

I agree to be responsible for the items listed below. If the items are lost, missing or broken, I realize that my board results will be withheld until the items are replaced.

Name		
Address		
Email		
Phone Number		
Candidate Num	ber	
		Rental Items
\$40	0.00	High Speed and Slow Speed Handpieces with Operative and Dental Dam Cassettes
\$20	0.00	High Speed Handpiece
\$15	0.00	Slow Speed Handpiece
\$12	5.00	Operative Cassette Only
\$ 5	0.00	Dental Dam Cassette Only
Candidate Nam	ıe:	
Candidate Sign	ature:	
Date:		

INFECTION CONTROL PROTOCOL

SURFACES ASEPSIS:

All counter tops, chair surfaces, and operatory fixtures must be cleaned with disinfectant wipes. The disinfectant wipes are available in each operatory. Headrests, air-water syringes, saliva ejectors, HVE suction, and keyboards must be covered with a plastic cover, available in packets at the dispensing counters. Light handles and tray table handles must be covered with sticky plastic wrap, available at each unit

WASTE DISPOSAL:

Hazardous waste consists of materials containing substances that are or have the potential to be detrimental to one's health or environment. Containers for disposal are available in both clinics. In the East Clinic, this receptacle is near the units in the far SE corner (Chairs E11-23 area) and in the West Clinic, this receptacle is in the southwest corner near the emergency exit.

Non-Hazardous wastes are disposed of using the receptacles located next to each operatory sink.

Sharps must be disposed of in properly marked containers. These containers are located in the operatories.

STERILIZATION PROCEDURES:

Candidates are encouraged to arrive at the testing site with their instruments sterilized and ready for use.

Protocol for candidates needing to sterilize their instruments

- Clean instruments with soap and water and thoroughly dry
- Pick up sterilizing bags at the clinic dispensing area (Rm 143)
- Write candidate's name and number on sterilizing bags
- Turn in sterilizing bags to the Instrument Return area (Rm 142) for sterilization

Sterilization begins at 7:30 AM and continues until 5:30 PM. Each sterilizing cycle takes a minimum of 45 minutes. Instruments turned in after 5:30 PM will be sterilized and available for use by 7:30 AM the following day. Sterilized instruments may be picked up in the dispensing area (Rm 143) (See MAP OF CLINIC FIRST FLOOR).

Dental Unit Malfunctions:

Report unit malfunctions to a Clinic Floor Examiner (CFE) or to the reception desk at the main clinic entrance. An equipment technician will come to your unit as soon as possible. Be sure to give the unit number (located on the outer face of the operatory).

Advertising:

Any candidate placing an advertisement for patients in the local media may not use the CUSoD name or logo or mention Creighton University in the advertisement.

Parking:

Candidates and patients may use the Dental Patient Parking lot located just west of the CUSoD. Access to this parking is from the south on 23rd St. There is no fee for parking.

Requests for information regarding school facilities or services, may be made to Dr. Scott Shaddy, (402) 280-5226, or Dr. Scott Radniecki, (402) 280-5069.

AREA HOTELS AND MOTELS

Motel and hotel accommodations are numerous. The lodgings below are close to the CUSoD campus:

Doubletree Hotel	Hotel Deco	Hilton Omaha
1616 Dodge Street	1504 Harney	1001 Cass St.
402-346-7600	402-991-4981	402-998-3400

Homewood Suites	Embassy Suites Hotel	The Element
1314 Cumming St.	555 So. 10 th	3253 Dodge St.
402- 345-5100	402-346-9000	402-614-8080

Hilton Garden Inn	Courtyard by Marriott		
1005 Dodge	101 S 10 th St		
402-341-4400	402-346-2200		

Hampton Inn 1212 Cuming St. 402-345-5500

POTENTIAL PATIENT LOCATION SOURCES

University of Nebraska, Omaha 60th and Dodge Omaha, NE

University of Nebraska Medical Ctr 42nd and Dewey Omaha. NE College of St. Mary 7000 Mercy Rd Omaha, NE

Eastern Nebraska Human Services Agency 4910 N 72nd Street Omaha, NE

Metropolitan Community College

Elkhorn Valley Campus 829 N 204th St, Elkhorn NE

Fort Omaha Campus 5300 N 30th St, Omaha NE

South Omaha Campus 2909 Edward Babe Gomez Ave, Omaha NE

Facility Use Fee:

Because the licensure exam takes place outside of regular business hours, there is a fee assessed to meet the costs of having the school open during the weekend, \$440 for Creighton candidates and \$520 for visiting candidates. This fee helps to cover the following costs.

- Heating and A/C
- Electricity
- Water
- Supplies
- Sterilization equipment and services
- Radiology
- Overtime pay for assistants, technicians, and maintenance personnel
- Meals for assigned staff

Medical Emergency Protocol

In the event of a medical emergency, please follow the clinic emergency protocol.

Automated External Defibrillator (AED) locations

- First Floor
 - Reception area East wall
 - Outside Rm 153 Main clinic
 - Mobile Crash Cart Main clinic floor
- Second Floor
 - Outside Rm 223 Main corridor

Clinical Emergency Protocol

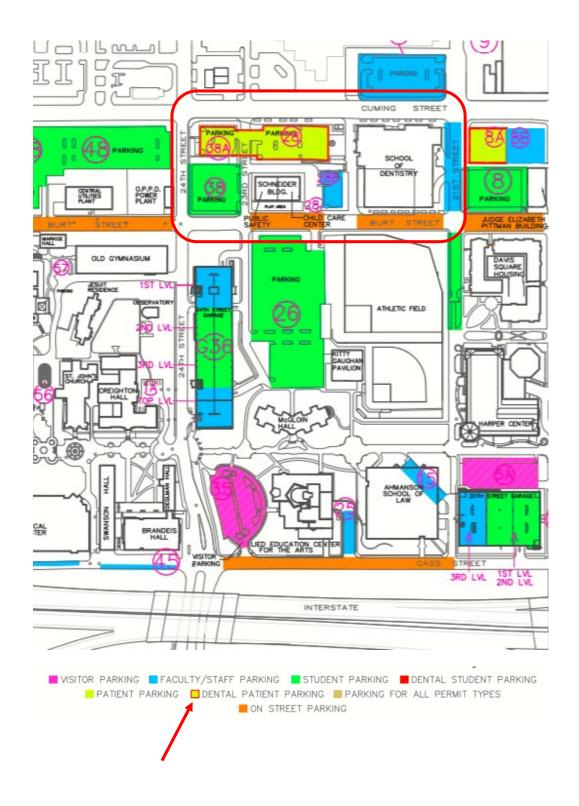
- 1. Assess responsiveness
- 2. If unresponsive, activate EMS by identifying someone to call 911
- 3. Caller identifies self to EMS and states:

"WE HAVE A MEDICAL EMERGENCY AT THE CREIGHTON UNIVERSITY SCHOOL OF DENTISTRY, 2109 CUMING STREET"

- Provide the specific location, i.e., 1st floor clinic, chair #, etc.
- Indicate nature of the problem
- Gender
- Approximate age
- Condition of the patient
- 4. Begin Basic Life Support (BLS)
- 5. Compressions, Airway, Breathing (CAB)
- 6. Notify the Chief Examiner
- 7. Meet the EMS personnel at the loading dock and escort them to the emergency area

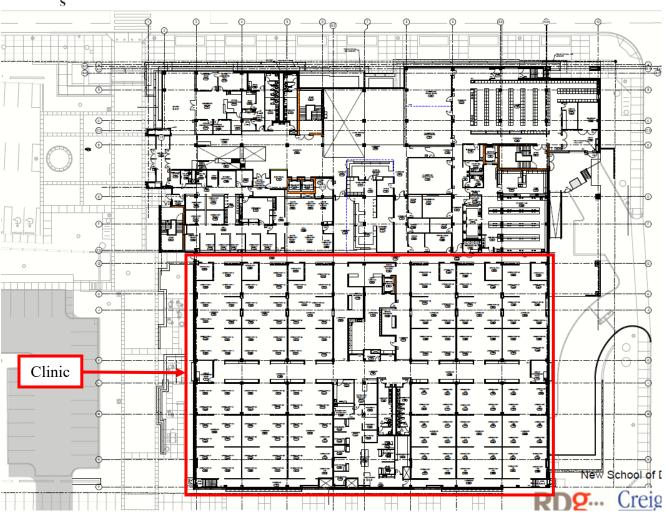
MAP OF CREIGHTON UNIVERSITY SCHOOL OF DENTISTRY LOCATION 2109 CUMING ST, OMAHA NE 68102





MAP OF FIRST FLOOR





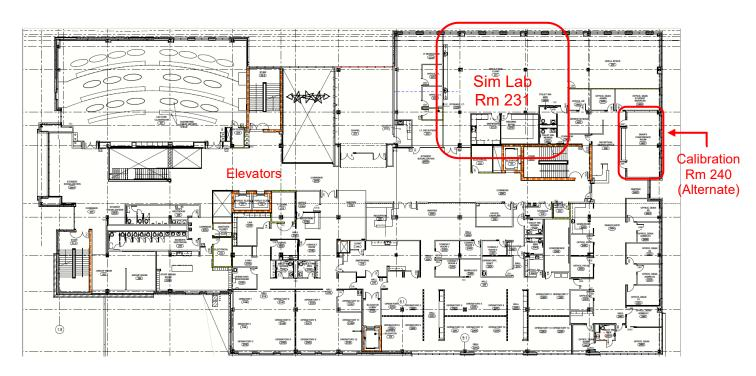
MAP OF CLINIC FIRST FLOOR



W1 W2 W3 W4 W5	W12 PCC W13 W24 W14 W25 W15 W26 W16 W27 W17 W28	W35 PCC W58 W36 W47 W59 W37 W48 W60 W38 W49 W61 W39 W50 W62 W40 W51 W63	Instrument Return E58 Rm 142 E59 E60 E61 Central Dispensing E62 Rm 143 E63	PCC E35 PCC E12 E47 E36 E24 E13 E48 E37 E25 E14 E49 E38 E26 E15 E50 E39 E27 E16 E51 E40 E28 E17	PCC E1 E2 E3 E4
5	West C	Clinic – Candidates		East Clinic – Examiners	T
W6 W7 W8 W9 W10	W18 W29 W19 W30 W20 W31 W21 W32 W22 W33 W23 W34	W41 W52 W64 W42 W53 W65 W43 W54 W44 W55 W67 W45 W56 W68 W46 W57 W69	Rm 154 E65 E66 E67 E68 E69	E52 E41 E29 E18 E53 E42 E30 E19 E54 E43 E31 E20 E55 E44 E32 E21 E56 E45 E38 E22 E57 E46 E34 E33	E6 E7 E8 E9 E10

MAP OF SECOND FLOOR





MAP OF SECOND FLOOR (ENLARGED)



